

Understanding Effective Interventions

Dr Carl Heneghan BM, Bch MA, MRCGP Clinical Lecturer, University of Oxford Deputy Director CEBM



CENTRE FOR EVIDENCE BASED MEDICINE



Choosing the right study design



An early Clinical Trial

In the late 18th century, King Gustav III of Sweden decided that coffee was poison and ordered a clinical trial.

J Int Med, October 1991:289 -

Reprinted in Ann Intern Med 1992;117:30



Study design

- The king condemned a convicted murderer to drink coffee every day.
- Control: another murderer was condemned to drink tea daily.
- Outcome: death.
- Two physicians were appointed to determine the outcome.



Results

- The two doctors died first.
- The king was murdered.
- Both convicts enjoyed long life until the tea drinker died at age 83 (no age was given for the coffee drinker).



Discussion

One should not rely on such a small sample size. Perhaps the end point was too harsh.

The outcome of the trial had no effect on the decision makers. Coffee was forbidden in Sweden in 1794 and again in 1822.



Conclusions

None possible.

External events and other biases may have confounded the result.

Kings should not mess with clinical trials.

The Lancet published a series of papers in 2002 on conducting clinical research:

Grimes DA, Schulz KF. An overview of clinical research: The lay of the land. Lancet 2002;359:57-61. Grimes DA, Schulz KF. Descriptive studies: What they can and cannot do. Lancet 2002;359:145-9. Grimes DA, Schulz KF. Bias and causal associations in observational research. Lancet 2002;359:248-52. Grimes DA, Schulz KF. Cohort studies: Marching toward outcomes. Lancet 2002;359:341-5. Schulz KF, Grimes DA. Case-control studies: Research in reverse. Lancet 2002;359:431-4.

Comparison



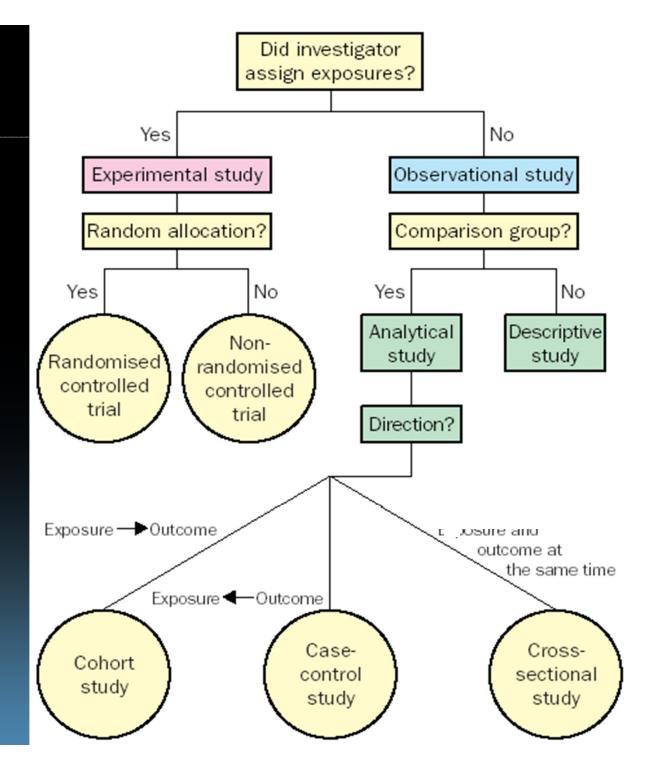
Qualitative

- Understanding
- Interview/observation
- Discovering frameworks
- Textual (words)
- Theory generating
- Quality of informant more important than sample size
- Subjective
- Embedded knowledge
- Models of analysis: fidelity to text or words of interviewees

Quantitative

- Prediction
- Survey/questionnaires
- Existing frameworks
- Numerical
- Theory testing (experimental)
- Sample size core issue in reliability of data
- Objective
- Public
- Model of analysis: parametric, nonparametric

Basic principles of study design



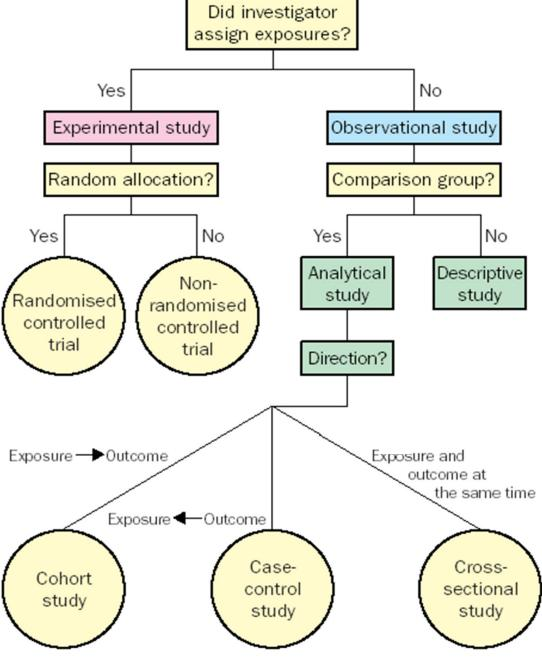
Quantitative designs



- Observational: studies that do not involve any intervention or experiment.
- Experimental: studies that entail manipulation of the study factor (exposure) and randomization of subjects to treatment (exposure) groups



Basic principles of study design



Observational Studies



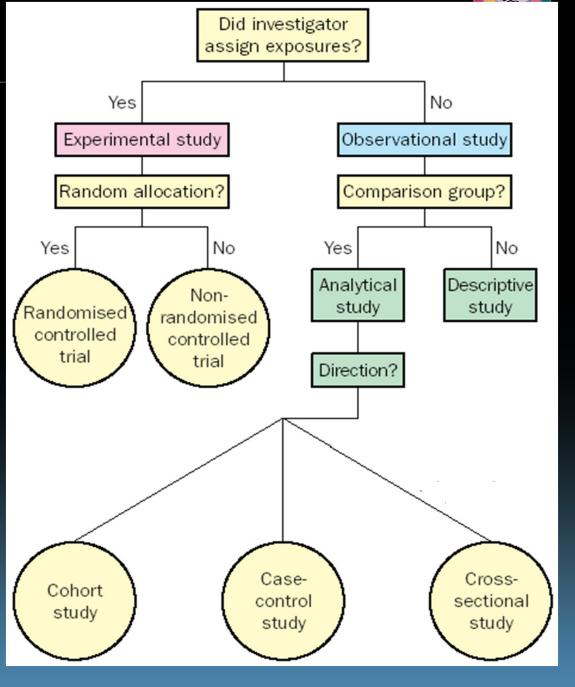
Dominate the literature

Funai et al.

Distribution of study designs in four major US journals Gynecol Obstet Invest 2001;51:8-11

inedicie

research



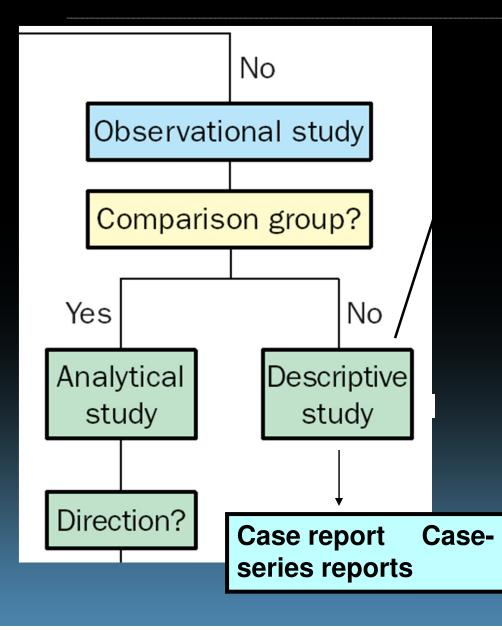
Observational Designs



- Exploratory: used when the state of knowledge about the phenomenon is poor: small scale; of limited duration.
- Descriptive: used to formulate a certain hypothesis: small / large scale. Examples: case-studies; cross-sectional studies
- Analytical: used to test hypotheses: small / large scale. Examples: case-control, cross-sectional, cohort.

Descriptive studies





- 1. Do not feature a comparison (control) group.
- 2. Often the first foray into a new area of medicine.
- 3. Describe the frequency, natural history, and possible determinants of a condition.
- 4. Hypothesis generation about the cause of the disease.
- 5. do not allow assessments of causal association.

Descriptive studies



Who, what, why, when, where

- 1. Who has the disease in question ?
- 2. What is the condition or disease being studied ?
- 3. Why did the condition or disease arise ?
- 4. Where does or does not the disease or condition arise ?

Home » News »

NEWS 🔊

Teen fights for life after reaction to swine flu drug

7:00am Thursday 10th December 2009



By Dan Hearn »

A TEENAGER is intensive care and fighting for her life after taking the swine flu drug Tamiflu.

Samantha Millard, of Purslane Drive, Bicester, has blisters all over her body and severe breathing difficulties after being prescribed the medication.

Last night the 18-year-old was in a critical condition and being treated in the specialist burns unit at Chelsea and Westminster Hospital after being transferred from Oxford's Churchill Hospital.

Doctors fear she may have the life-threatening Stevens-Johnson syndrome, which causes the skin to peel off.



Samantha Millard

Toxic epidermal necrolysis associated with an influenza-like illness and oseltamivir phosphate

Dear Editor,

In December 2009, an 18-year-old girl, with a past medical history of occasional migraines and a low body mass index (BMI), experienced new onset symptoms of headache, sore throat, coryzal symptoms, myalgia and fever. Within 24 hours of the onset, she had telephoned her GP practice. The practice advised she contact the National Pandemic Flu Service who made a presumptive diagnosis of Swine-Origin Influenza A (H1N1) 2009 infection. She was prescribed oral oseltamivir (Tamiflu®) 75mg twice daily for five days.

After 24 hours and three doses of oseltamivir she noticed a rash over her abdomen. Her mother then contacted the GP who visited the patient and noted a widespread maculopapular rash over the trunk and upper limbs, associated tachycardia, pyrexia (temperature Heneghan, Vanessa 39.4°C), significant cervical lymphadenopathy, bilateral conjunctivitis and pharyngitis. He prescribed oral penicillin V because of a concern about scarlet fever and advised the patient to stop oseltamivir. The next day the GP reviewed the patient noting blisters and erosions, particularly in the mouth and lips and referred the patient to the local dermatology team.

On examination at the department of dermatology she was alert and orientated but noted to have an extensive macular rash on the Re: Toxic trunk and limbs with lesions forming a confluent sheet of erythema on the abdomen. Scattered targetoid lesions were present over the epidermal necrolysis periphery of the trunk and proximal limbs. There were initially small discrete areas of blistering on the face and lower abdomen (Figure 1). Crusted erosions were visible on the lips and there was conjunctival suffusion. The rash was subjectively described as itchy but not associated with an painful. She was pyrexial (temperature 39.5 °C) and tachycardic but normotensive, normoxyaemic with a normal respiratory influenza-like examination. Her initial blood tests showed a thrombocytopenia, elevated serum C-reactive protein, mildly deranged electrolytes and illness and oseltamivi liver function and normal renal function (Table 1). Blood film showed toxic granulation. She was admitted to hospital, a skin biopsy was



17 Decembe

2009

Case report

foundation year 1 doctor Department of Dematology, Churchill Hospital, Old Road, Headington, Oxford OX3 7JL, UK, laisha Ali, Kamal R. Mahtani, Hanif

Esmail, Arani Chandrakumar. Suveer Singh, Jorge Leon-Villapalos, Ruth Asher, Chris Bunker, Carl Venning

Tom Parks,

academic

Send response to

iournal:

Case-series: Clinical case series



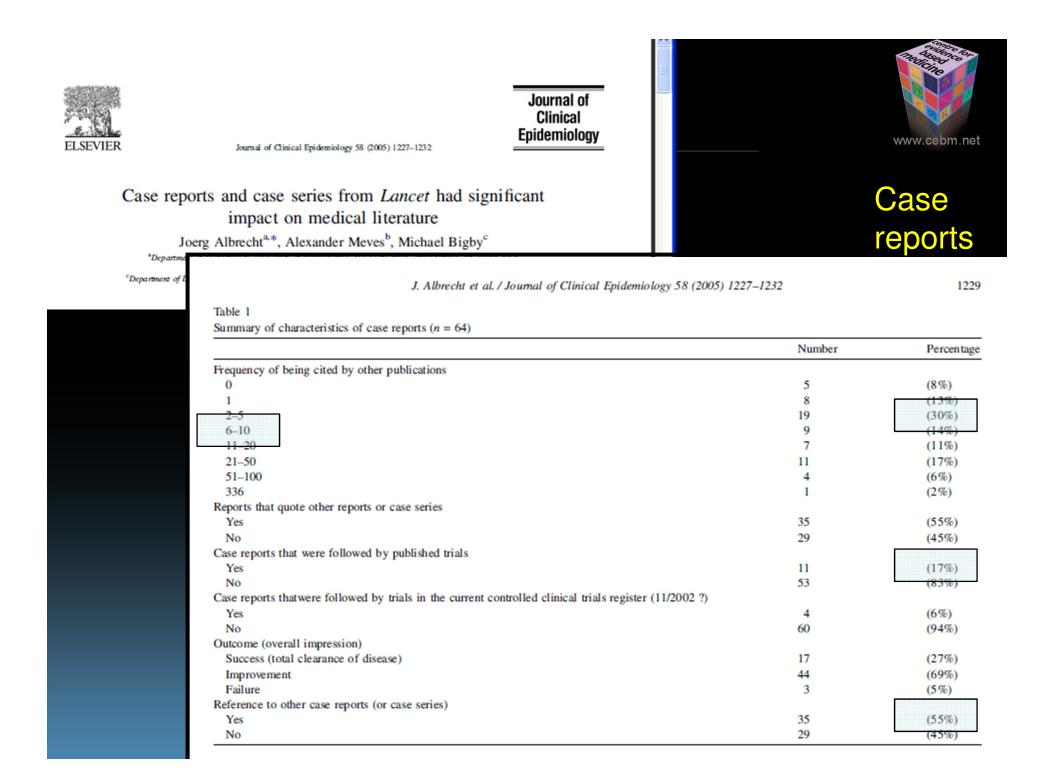
 Clinical case-series: usually a coherent and consecutive set of cases of a disease (or similar problem) which derive from the practice of one or more health care professionals or health care setting,

• A case-series is, effectively, a register of cases.

Case-series: Clinical case series



- Clinical case-series are of value in epidemiology for:
 - Studying predictive symptoms, signs and tests
 - Creating case definitions
 - Clinical education, audit and research
 - Health services research
 - Establishing safety profiles



ELSEVIER	Journal of Clinical Epidemiology	Case series	MANAN Sahar Pot
LEULITER	Table 2		
0	Summary of characteristics of case series (2 to 10 patients); $(n = 39 \text{ case series})$	Number	Demontooo
Case reports		Number	Percentage
	Frequency of being cited by other publications	2	(50)
Joerg .	0	2 5	(5%) (13%)
*Department of De	2-5	10	(26%)
	6-10	4	(10%)
^c Department of Dermatol	11-20	9	(23%)
	21-50	6	(15%)
	51-69	3	(8%)
	Reports that quote other reports or case series	21	(5.40%)
	Yes No	21 18	(54%) (46%)
	Case reports that were followed by published trials	10	(40%)
	Yes	12	(31%)
	No	27	(69%)
	Case reports that were followed by trials in the current controlled clinical trials register (11/2002)		
	Yes	5	(13%)
	No	34	(87%)
	Number of patients		(2001)
	2	11	(28%)
	3 4	6	(15%) (8%)
	5	5	(13%)
	6	3	(8%)
	7	2	(5%)
	8	3	(8%)
	9	2	(5%)
	10	3	(8%)
	Not reported	1	(3%)
	Case series that reported mixed response including patients where the treatment had failed		(1001)
	Yes Case series that reported failure of treatment only	4	(10%)
	Yes	4	(10%)
	Case series that report improvement or cure, without failure	7	(10/0)
	Yes	31	(79%)
	Reference to other case reports (or case series)		
	Yes	17	(44%)
	No	22	(56%)



Conclusions:

'Case reports and case series can be well received, and have significant influence on subsequent literature and possibly on clinical practice.'

Many were followed by clinical trials.

Often, report rare conditions for which trials may not be feasible.

Strong publication bias favouring positive results

Case series: what to look for



- The diagnosis (case definition) or, for mortality, the cause of death
- The date when the disease or death occurred (time)
- The place where the person lived, worked etc (place)
- The characteristics of the population (person)
- The opportunity to collect additional data from medical records (possibly by electronic data linkage) or the person directly
- The size and characteristics of the population at risk


Observational Designs



- Exploratory: used when the state of knowledge about the phenomenon is poor: small scale; of limited duration.
- **Descriptive:** used to formulate a certain hypothesis: small / large scale. Examples: case-studies; cross-sectional studies
- Analytical: used to test hypotheses: small / large scale. Examples: case-control, cross-sectional, cohort.

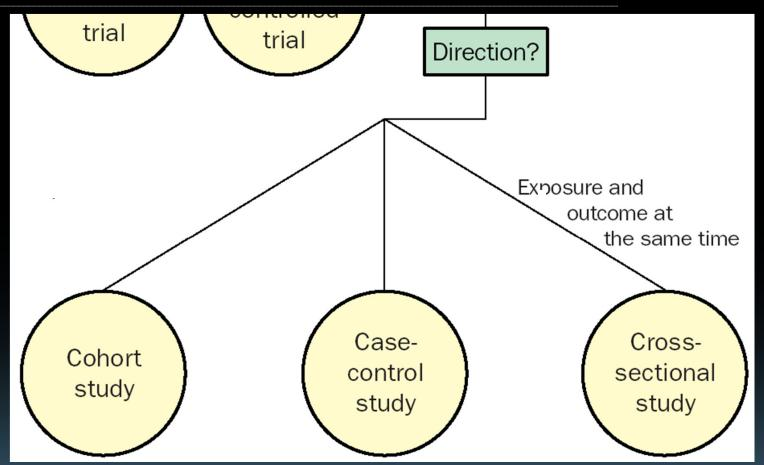
inedicie

research



Analytical Studies





Comparison of the Characteristics of



Cohort Study & Case-Control Studies

Usually very expensive

Complete source population denominator

Can calculate incidence rates or risks and their differences and ratios

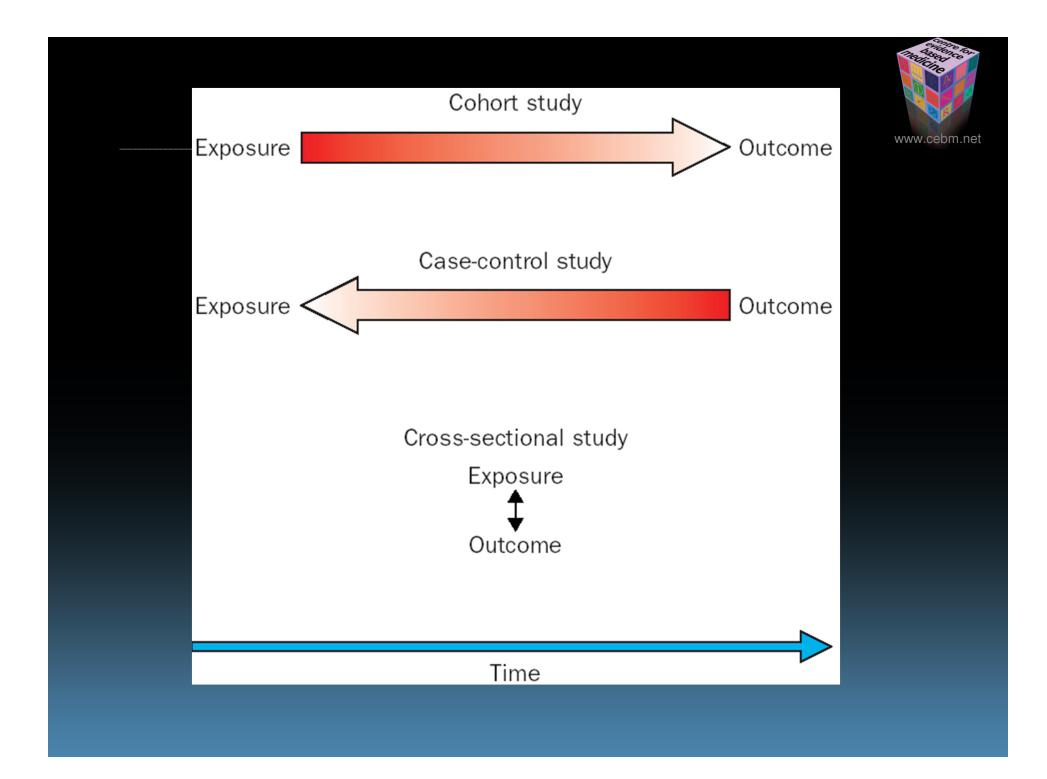
Convenient for studying many diseases

Usually less expensive

Sampling from source population

Can usually calculate only the ratio of incidence rates or risks

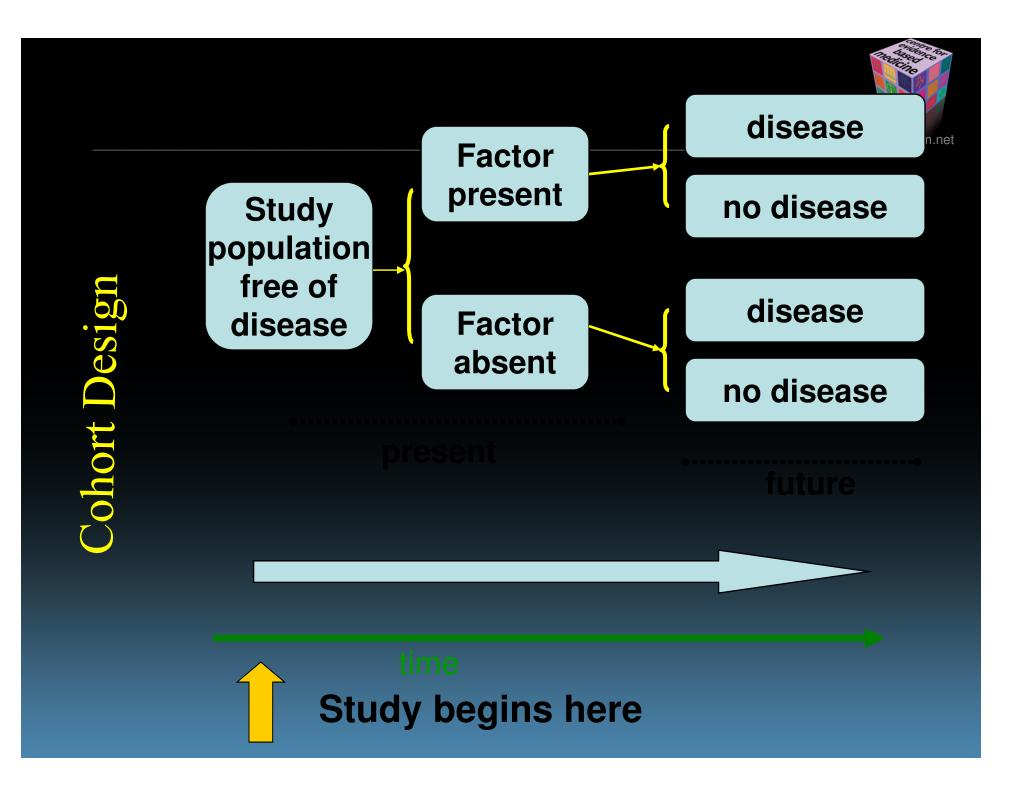
Convenient for studying many exposures

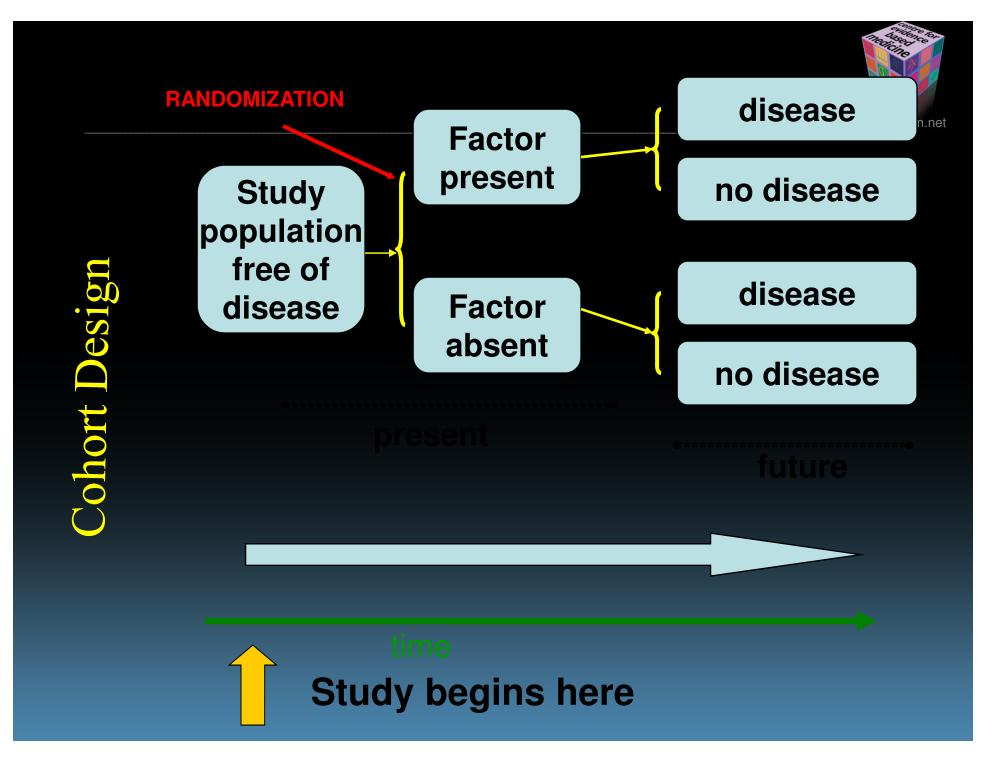





In several famous large cohort studies continue to provide important information

Ndoll R, Peto R, Boreham J, Sutherland I. Smoking and dementia in male British doctors: prospective study. BMJ 2000;320:1097-1102







Examples: The Framingham study.



- Began in 1948 with 5,209 participants
- - 5,123 spouses and children added in 1971
- Selection not based on exposures, but on stable population, wide spectrum of occupations,
- Single hospital, annual updated population list
- Allowed calculation of incidence rates and other descriptive measures for many outcomes



Crunching the numbers

Dr Carl Heneghan BM, Bch MA, MRCGP Clinical Lecturer, University of Oxford Deputy Director CEBM



CENTRE FOR EVIDENCE BASED MEDICINE



"He's right! When you look at it that way, it's not so bad!"

_Catching my eye today is this roll of toilet paper called, "Hemo Roll".



It's a product of Slovakia, made by a company named "Tento".

The paper is infused with herbal compounds that are claimed to help prevent hemorrhoid inflammation with continued use. According to the product's website...





RCT: Well conducted \rightarrow no bias

- 5 patients with haemorrhoids received Hemo-Roll
- 5 people received placebo

- 4 out of 5 with Oximax got better
- 2 out of 5 with placebo got better



Participants are not convinced... "It could have happened by chance!"



- So how many would you want before you believe the results?
- 10 in each arm?
- 20?
- 100?



It could have happened by chance and nothing was really going on

Uumm....

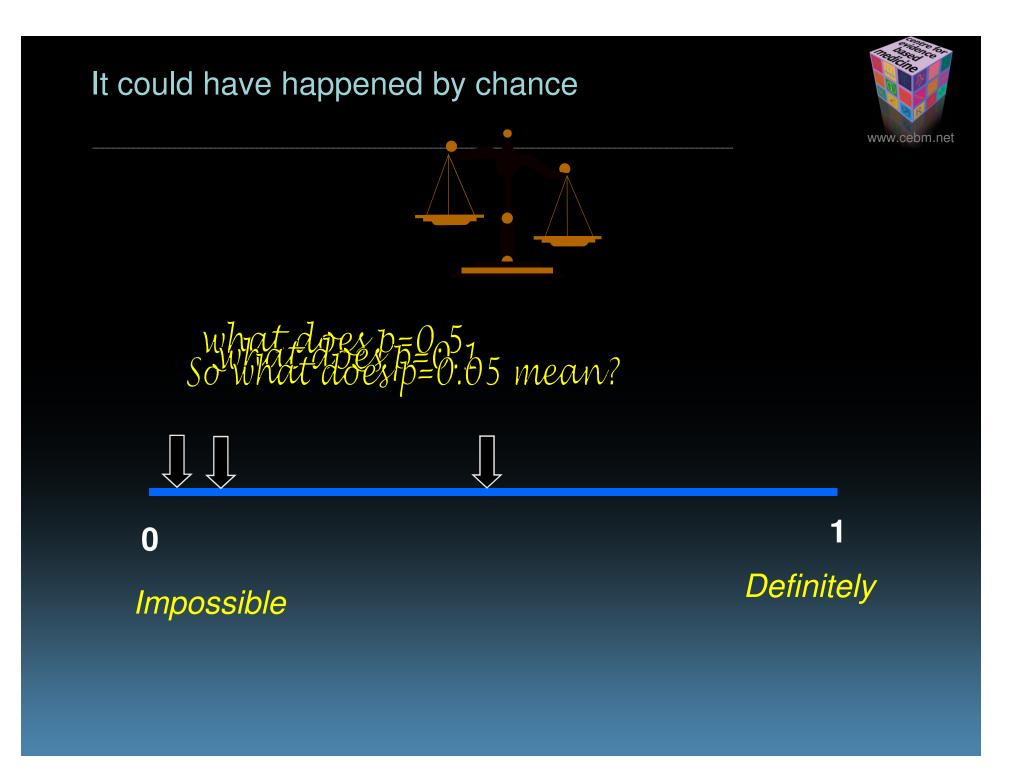


The "Null Hypothesis"



The p-value

• What does a p-value of 5 tell us?



Number in treatment arm	5	
Responders in treatment arm	4	www.ceb
Proportion responding in treatment arm	0.8	
Number in control arm	5	
Responders in control arm	2	
Proportion responding in control arm	0.4	
p-value	0.29	

5	10	
4	8	
0.8	0.8	
5	10	
2	4	
0.4	0.4	
0.29	0.09	
	4 0.8 5 2 0.4	





Number in treatment arm	5	10	15	20	100
Responders in treatment arm	4	8	12	16	80
Proportion responding in treatment arm	X and		0.8	0.8	0.8
Number in control arm	Hemo-Roll		15	20	100
Responders in control arm	000		6	8	40
Proportion responding in control arm			0.4	0.4	0.4
p-value	0.29	0.09	0.03	0.01	<0.0001

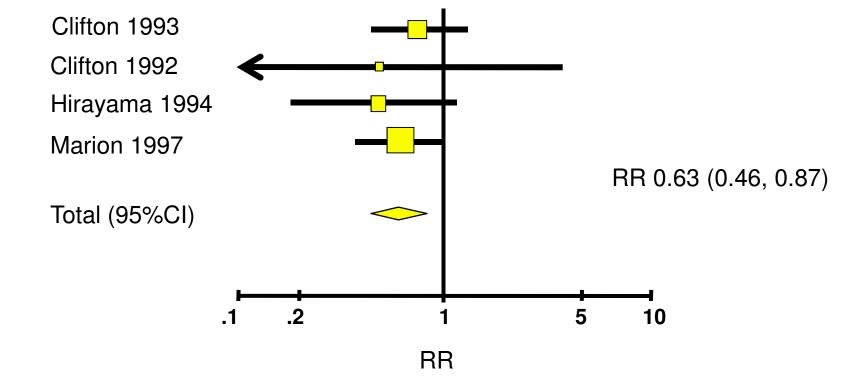


 Before I show the homeopathic dose of confidence intervals, let's explore your views...



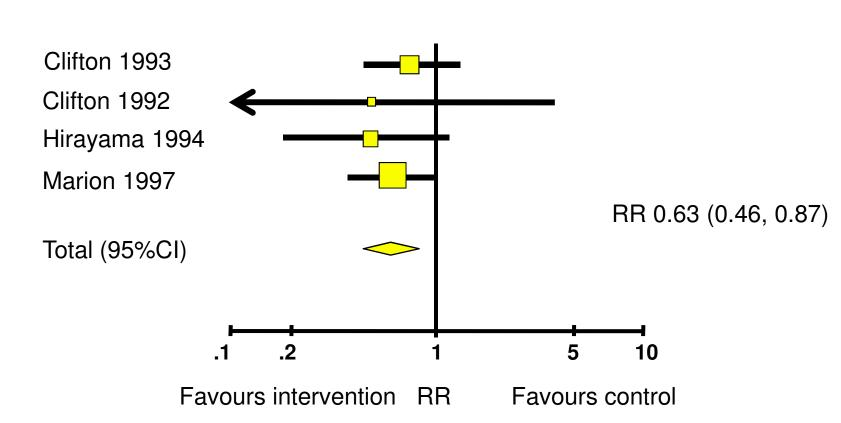
Hypothermia vs. control In severe head injury Mortality or incapacity (n=158)






pothermia vs. control

In Severe head injury Mortality or incapacity (n=158)







Natural frequency approach



CENTRE FOR EVIDENCE BASED MEDICINE

Trial of Hemo-Roll 2

Control group





Intervention group

200 people

200 people

40 people have haemorrhoids

20%

20 people have haemorrhoids

10%

